

### APOGEE NDVI & PRI SENSORS | S2-100 Series & S2-400 Series

# Two-band radiometers inform environment and plant health

### **Features**

#### **Overview**

Apogee two-band radiometers combine two photodetectors that measure specific wavelength ranges. They are designed to continuously measure reflectance for calculation of the normalized difference vegetation index (NDVI) or photochemical reflectance index (PRI) of plant canopies.

#### **Key Features**

Digital SDI-12 output is standard with analog options available by request. Domed diffuser promotes selfcleaning to minimize errors from dust and debris.

#### Wavelength Ranges

- NDVI (S2-411, S2-412)
- Red detector = 650 nm with 10 nm FWHM\*
- NIR detector = 810 nm with 10 nm FWHM

PRI (S2-421, S2-422)

Green detector = 532 nm with 10 nm FWHM
Yellow detector = 570 nm with 10 nm FWHM
\*FWHM = full-width half-max

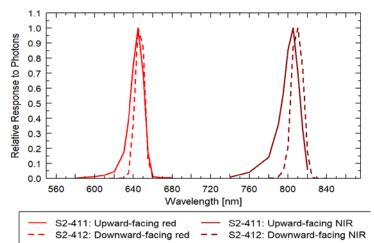
$$NDVI = \frac{\rho_{NIR} - \rho_{Red}}{\rho_{NIR} + \rho_{Red}} \quad PRI = \frac{\rho_{Green} - \rho_{Yellow}}{\rho_{Green} + \rho_{Yellow}}$$

Where  $\rho_{= \text{ reflectance (\%)}}$ 

#### For Best Measurements

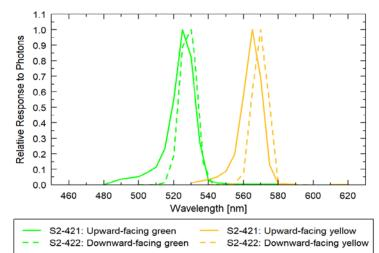
For best results, we recommend pairing upwardlooking sensor(s) with downward-looking sensors.

#### NDVI Spectral Response



Above: The NDVI sensors have the spectral ranges of 650 nm with 10 nm full-width half-maximum (Red) and 810 nm with 10 nm full-width half-maximum (NIR). The spectral responses can be seen in the graph to the left.

#### **PRI Spectral Response**



Above: The PRI sensors have the spectral ranges of 532 nm with 10 nm full-width half-maximum (Green) and 570 nm with 10 nm full-width half-maximum (Yellow). The spectral responses can be seen in the graph to the left.



### APOGEE NDVI SERIES | S2-111, S2-112, S2-411, and S2-412

#### **Overview**

NDVI provides a measure of canopy chlorophyll content and leaf area and is often used to monitor green-up in the spring and senescence in the fall.

### **Specifications**

	Analog S2-111-SS (Upward-Looking)	Output S2-112-SS (Downward-Looking)	Digital S2-411-SS (Upward-Looking)	Output S2-412-SS (Downward-Looking)		
Power Supply	Self-powered		5.5 to 24 V DC			
Output (sensitivity)	5 mV per W m <sup>-2</sup> (Red) 6.67 mV per W m <sup>-2</sup> (NIR)	10 mV per W m <sup>-2</sup> (Red) 6.67 mV per W m <sup>-2</sup> (NIR)	-	-		
Calibration Factor (recipricol of sensitivity)	0.2 W m <sup>-2</sup> (Red) 0.15 W m <sup>-2</sup> (NIR)	0.1 W m⁻² (Red) 0.15 W m⁻² (NIR)	Custom for each sensor and stored in firmware			
Calibration Uncertainty	± 5 %					
Output Range	18.5 mV (Red) 26 mV (NIR)	20 mV (Red) 20 mV (NIR)	SDI	-12		
Wavelength Ranges	Red detector = 650 nm with 10 nm FWHM* NIR detector = 810 nm with 10 nm FWHM*					
Measurement Range	2x full sunlight					
Measurement Repeat- ability	Less than 1 %					
Long-term Drift	Less than 2 % per year					
Response Time	Less than 1 ms		Less than 0.6 s			
Field of View	180°	40°	180°	40°		
Directional (Cosine) Response	± 2 % at 45°; ± 5 % at 75° zenith angle					
Temperature Response	Less than 0.1 % per C					
Housing	Anodized aluminum body with acrylic diffuser					
IP Rating	IP68					
Operating Environment	-40 to 70 C; 0 to 100 % relative humidity					
Dimensions	30.5 mm diameter, 36.6 mm height	23.5 mm diameter, 40 mm height	30.5 mm diameter, 36.6 mm height	23.5 mm diameter, 40 mm height		
Mass	51 g	110 g (with 5 m of cable)	51 g	110 g (with 5 m of cable)		
Warranty	4 years against defects in materials and workmanship					
*FWHM = full-width half-maximum						



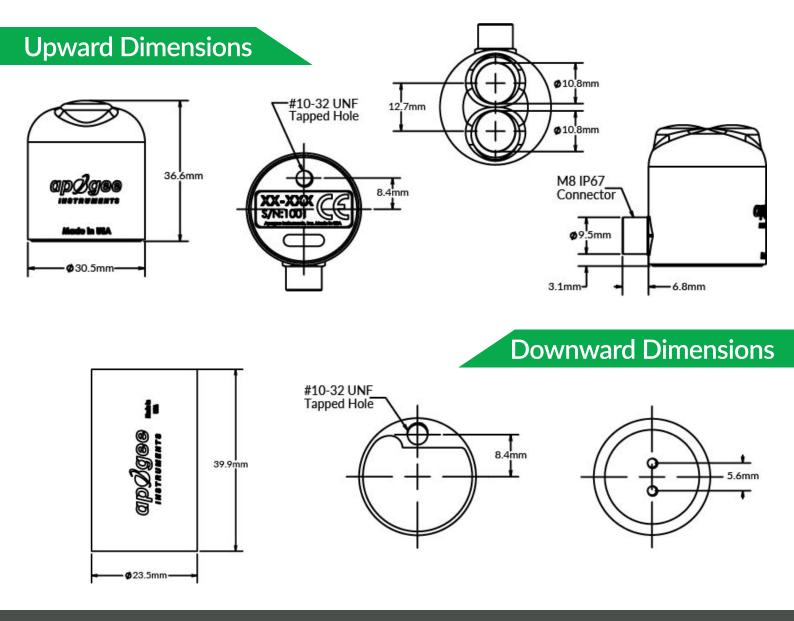
## APOGEE PRI SERIES | S2-121, S2-122, S2-421, and S2-422

#### **Overview**

PRI is related to canopy light use efficiency and is often used in studies of canopy light use efficiency and response to stress.

### **Specifications**

	Analog S2-121-SS (Upward-Looking)	Output S2-122-SS (Downward-Looking)	Digital C S2-421-SS (Upward-Looking)	Output S2-422-SS (Downward-Looking)		
Power Supply	Self-powered		5.5 to 24 V DC			
Output (sensitivity)	1.43 mV per W m <sup>-2</sup> (Green) 1.43 mV per W m <sup>-2</sup> (Yellow)	14.3 mV per W m <sup>-2</sup> (Green) 14.3 mV per W m <sup>-2</sup> (Yellow)	-	-		
Calibration Factor (recipricol of sensitivity)	0.7 W m <sup>-2</sup> per mV (Green) 0.7 W m <sup>-2</sup> per mV (Yellow)	0.07 W m <sup>-2</sup> per mV (Green) 0.07 W m <sup>-2</sup> per mV (Yellow)	Custom for each sensor and stored in firmware			
Calibration Uncertainty	± 5 %					
Output Range	5 mV (Green) 5 mV (Yellow)	10 mV (Green) 10 mV (Yellow)	SDI-12			
Wavelength Ranges	Green detector = 532 nm with 10 nm FWHM* Yellow detector = 570 nm with 10 nm FWHM*					
Measurement Range	2x full sunlight					
Measurement Repeatability	Less than 1 %					
Long-term Drift	Less than 2 % per year					
Response Time	Less than 1 ms		Less than 0.6 s			
Field of View	180°	40°	180°	40°		
Directional (Cosine) Response	± 2 % at 45°; ± 5 % at 75° zenith angle					
Temperature Response	Less than 0.1 % per C					
Housing	Anodized aluminum body with acrylic diffuser					
IP Rating	IP68					
Operating Environment	-40 to 70 C; 0 to 100 % relative humidity					
Dimensions	30.5 mm diameter, 36.6 mm height	23.5 mm diameter, 40 mm height	30.5 mm diameter, 36.6 mm height	23.5 mm diameter, 40 mm height		
Mass	51 g	110 g (with 5 m of cable)	51 g	110 g (with 5 m of cable)		
Warranty	4 years against defects in materials and workmanship					
*FWHM = full-width half-maximum						





www.apogeeinstruments.com | Vertrieb D, A, CH: UP Umweltanalytische Produkte GmbH \* www.upgmbh.com